

Child Development, September/October 2014, Volume 85, Number 5, Pages 1795-1804

The Goldilocks Effect in Infant Auditory Attention

Celeste Kidd, Steven T. Piantadosi, and Richard N. Aslin *University of Rochester*

Infants must learn about many cognitive domains (e.g., language, music) from auditory statistics, yet capacity limits on their cognitive resources restrict the quantity that they can encode. Previous research has established that infants can attend to only a subset of available acoustic input. Yet few previous studies have directly examined infant auditory attention, and none have directly tested theorized mechanisms of attentional selection based on stimulus complexity. This work utilizes model-based behavioral methods that were recently developed to examine visual attention in infants (e.g., Kidd, Piantadosi, & Aslin, 2012). The present results demonstrate that 7- to 8-month-old infants selectively attend to nonsocial auditory stimuli that are intermediately predictable/complex with respect to their current implicit beliefs and expectations. These findings provide evidence of a broad principle of infant attention across modalities and suggest that sound-to-sound transitional statistics heavily influence the allocation of auditory attention in human infants.

Infants' ability to learn from their mothers' speech, even before birth, is a testament to how remarkably sensitive infants are to their auditory environments (DeCasper & Fifer, 1980). This process of learning from auditory statistics continues during the first postnatal year as infants discover the phonetic categories (Kuhl, 2004) and word boundaries of their native language (Saffran, Aslin, & Newport, 1996). Infants achieve these auditory-learning milestones by gathering acoustic input from the natural environment, where myriad novel sounds and sound sequences (e.g., speech syllables, musical notes) unfold rapidly over time. A learner with an unlimited information-processing capacity could theoretically encode all available auditory input as it arrives at the ear. A human infant, however, posonly finite, capacity-limited cognitive sesses resources (e.g., attention, memory, processing speed). These cognitive constraints impose severe limits on the kind and quantity of auditory input an infant can encode in real time. Infants' learning is thus limited by constraints such as the temporal

rate at which they can access sequential inputs (e.g., Conway & Christiansen, 2009), the number of elements they can hold in working memory (e.g., Ross-Sheehy, Oakes, & Luck, 2003), and the depth to which they can ultimately encode the novel stimulus (e.g., Sokolov, 1969).

Even a single auditory stream (e.g., a mother

speaking to her child in an otherwise silent room) expresses a complex composition and arrangement of acoustic variables (e.g., intensity, pitch, timbre) that additionally encode hierarchical levels of structure (e.g., sounds, syllables, phrases) and semantic meaning (e.g., salience, emotion, category, identity). Additionally, previous work with adults suggests that human auditory processing is likely inferior to visual processing in terms of resolution and capacity (e.g., Cohen, Horowitz, & Wolfe, 2009). Thus, the infant must pick and choose both to which auditory inputs to attend and on which aspects of a single auditory stream to focus. Locating and tracking the relevant statistics from within the continuous surge of incoming auditory data are then crucial for infants to solve the many auditory learning tasks they face.

One reasonable strategy infants might employ in the natural environment is to allocate attention on an "as available" basis; that is, they might attempt to encode all auditory inputs and effectively ignore stimuli that exceed their information-processing capacity. However, such an undirected learning strategy would be inefficient at best, and futile at

© 2014 The Authors

Child Development © 2014 Society for Research in Child Development, Inc. All rights reserved. 0009-3920/2014/8505-0003 DOI: 10.1111/cdev.12263

CK and STP were supported by Graduate Research Fellowships from NSF. STP was also supported by an NRSA from NIH. The research was supported by grants from the NIH (HD-37082) and the J. S. McDonnell Foundation (220020096) to RNA. We thank Johnny Wen for his help with Matlab programming; Holly Palmeri, Laura Zimmermann, Alyssa Thatcher, Hillary Snyder, Madeline Pelz, and Julia Schmidt for their help preparing stimuli and collecting infant data; and members of the Aslin, Newport, and Tanenhaus laboratories for their helpful comments and suggestions.

Correspondence concerning this article should be addressed to Celeste Kidd, BCS, University of Rochester, Meliora Hall, Box 270268, Rochester, NY 14627-0268. Electronic mail may be sent to ckidd@bcs.rochester.edu.

worst. Imagine, for example, attempting to complete an open-book examination on an unfamiliar subject in a vast library by drawing books from the shelves at random. An alternative strategy would be to make attention dependent upon relevant properties of the stimulus itself, perhaps actively allocating attention to auditory material that is most useful for learning. This latter strategy might be particularly advantageous for language learning since the inventory of inputs is quite large (e.g., 40 phonemes, 1,000 syllables, 50,000 words) and the multiplicity of combined sequences is vast.

A substantial amount of previous work on infant attention theorized that such a strategy might help infants focus on learning material that is sufficiently novel from-but also sufficiently related to-the infants' existing knowledge (e.g., Friedlander, 1970; Horowitz, 1972; Jeffrey & Cohen, 1971; Kinney & Kagan, 1976; Melson & McCall, 1970; Zelazo & Komer, 1971). Kinney and Kagan (1976) suggested that preferring stimuli that are moderately novel would prevent infants from wasting time on material that is already known. They further suggested that preferring stimuli that are somewhat related to existing knowledge would encourage infants to focus on completing partially built cognitive representations. These newly completed representations could then facilitate more efficient construction of newer, bigger, or more elaborate cognitive constructs later on in learning. This formulation of the discrepancy hypothesis thus suggests that the complexity of a stimulus can be conceptualized as relating to the infant's current knowledge state. A "simple" stimulus would be one with little or no new information for the infant to learn. A "complex" stimulus would be one that contains almost entirely new information, distinct from nearly everything in the infant's current conceptual inventory. Furthermore, these theories hold that infants should exhibit a U-shaped attentional pattern with respect to stimulus complexity: Infants should more readily terminate attention to events that are either too simple (predictable) or too complex (surprising).

Our previous work (Kidd, Piantadosi, & Aslin, 2010, 2012) demonstrated that infants' visual attention was influenced by the complexity (or information content) of the visual stimulus. We used an idealized learning model to quantify the complexity of particular visual events in a sequence. We then measured at what point in a visual sequence an infant terminated his or her attention to the sequence. In these studies, infants looked away at visual events of either very low complexity (very predictable) or very high complexity (very surprising), even control-

ling for other temporal factors known to influence attentional selection. Additional work demonstrated that this U-shaped pattern of preference for visual events of intermediate complexity occurred not only across a population of infants, but also within individual infants (Piantadosi, Kidd, & Aslin, 2014). In the present study, we asked whether such an active strategy of attentional allocation extends to the auditory modality.

As suggested by the aforementioned discrepancy hypothesis, the potential utility of such a strategy for auditory learning is substantial. In contrast to the large quantity of work examining auditory learning in infants (e.g., the literature on language learning and music cognition), few previous studies have directly examined infant auditory attention and none to our knowledge have employed computationally well-defined stimuli varying in complexity. Although there are limits on selective auditory attention in infants, including stimulus discriminability and working memory (see Werner, 2002), we chose highly discriminable stimuli and a rate of presentation that fell well within the working-memory capacity of 7- to 8-month-olds (as documented by many previous statistical learning experiments; see Aslin & Newport, 2012). Thus, we focused on infants' implicit preferences for maintaining attention to auditory stimuli that were easily accessible, yet varied in their information value, as determined by a quantitative model.

The general idea of a U-shaped function along a dimension of stimulus complexity is not new. In fact, several recent studies of infants (Gerken, Balcomb, & Minton, 2011; Spence, 1996) have reported similar effects. Our approach, however, is new; it enables us to make a specific prediction about the U-shaped function based on a quantitative metric of complexity. Previous studies have either defined complexity after obtaining U-shaped function or have contrasted learnable versus unlearnable information rather than exploring the space of complexity in a continuous manner. Moreover, it is important to determine whether the same general principles of attention allocation apply in the auditory modality as well as in the visual modality, especially given modality differences in the temporal and spatial statistics typically used to process natural stimuli in each domain.

Experiment and Modeling Approach

In the present experiment with 7- and 8-montholds, we measured infants' visual attention to sequences of sounds that varied in complexity, as determined by an idealized learning model. We examined the influence of complexity, while simultaneously controlling for other factors known to influence infants' attention (e.g., trial number, repeat events). Both the experiment and modeling approach were based on our earlier studies on visual attention (Kidd et al., 2010, 2012; Piantadosi et al., 2014). The behavioral experiment measured the point, in a sequence of auditory events, when an infant terminated his or her attention to the sequence. The auditory stimuli were easily captured by a simple statistical model.

Each trial consisted of 1 of 32 possible sound sequences. The within-sequence events and the sequences themselves were designed to vary in terms of their information-theoretic properties. For example, some events in a sequence were highly predictable (e.g., sound A occurs after 20 successive occurrences of sound A), and others were less predictable (e.g., sound B occurs after 21 successive occurrences of *sound A*). Likewise, some sequences contained many more highly predictable events (e.g., AAAAAAAAAAAAAAA . . .), while others contained fewer (e.g., AAACCBAABBCABACACCC . . .). For each trial, a script randomly selected a new available sequence from the pool of 32. The script also randomly selected 3 different nonsocial sounds from a pool of 96 possible sounds. (See the Method section for more details.)

Figure 1 illustrates the logic of the experiment and our analysis approach. In this simplified example trial, the infant has heard a sequence composed of three A sounds and one B sound. The key question is whether the infant will terminate the trial upon hearing the next sound in the sequence. The heard sounds (AAAB . . .) comprise the observed data, which are combined with the prior-essentially a smoothing term to avoid zero probabilities—to form an updated (posterior) belief. In this example, the updated belief leads to an expectation that the next event has a high probability of being sound A, a moderate probability of it being sound B, and a low (but nonzero) probability of it being sound C. The complexity of the next sound is quantified by an information-theoretic metric—surprisal, or the negative log probability. This represents the amount of "surprise" an idealized learner would have upon hearing the next event, or, equivalently, the amount of information processing such a learner would be required to do (Shannon, 1948). Thus, if the next sound is A—a sound that is highly likely according to the model's updated belief—the *complexity* of that event would be low (i.e., the sound would be highly predictable according to the model). The "Goldilocks" hypothesis thus holds that infants would be more likely to terminate their attention at this sound. Conversely, if the next sound is C—a sound that is highly unlikely according to the model's updated belief—the complexity of that event would be high (i.e., the sound would be highly surprising according to the model). The Goldilocks hypothesis holds that infants should also terminate their attention to the sound sequence at this type of event. However, if the next sound is B—a sound that is moderately probable according to the model's updated belief—the complexity of that event would fall in the intermediate Goldilocks range, thus leading infants to be less likely to terminate their attention to the sound sequence. If attention was not terminated at a given sound, the sequence continued until a sound resulted in termination of the trial (or 60 s elapsed). Once terminated, the next trial consisted of a new set of three sounds in a sequence whose complexity was unique among all 32 trials presented to each infant.

The example shown in Figure 1 treats each event as statistically independent (a *nontransitional* model).

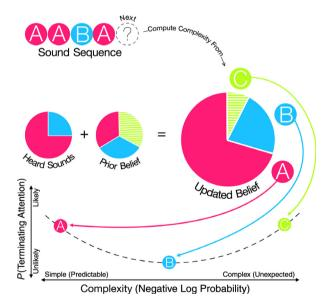


Figure 1. Schematic showing an example sound sequence and how the idealized learning model combines heard sounds with a simple prior to form probabilistic expectations about upcoming sound events (the "updated belief" above). The next sound then conveys some amount of complexity according to the expectations of the updated belief. The "Goldilocks" hypothesis holds that infants will be most likely to terminate their attention to the sequence at sounds that are either overly simple (predictable) or overly complex (unexpected), according to the model. Thus, sounds to which the updated belief assigns either a very high probability (e.g., sound A) or a very low probability (e.g., sound C) would be expected to be more likely to generate attentional termination (look-aways) than those to which it assigns an intermediate probability (e.g., sound B).

However, our previous work also indicated that a model that tracked the transitional probabilities between events (a transitional model) outperformed the nontransitional model. In the present experiment, therefore, we also constructed and tested a transitional model of the auditory stimuli, which computed complexity by capturing how likely each sound was to follow each other sound. Note that for either model, if an infant continued to attend to the sound sequence, the predictions of the model would be updated for the next sound in the sequence. Thus, although infants may terminate their attention at different points in different sound sequences, we hypothesize that these attentional terminations (as measured by look-aways) will occur predictably during events with both very high and very low complexity values, as estimated by the two models.

We note that this modeling approach and analysis contrast with those employed by most infant studies. Previous infant research typically tested for differences in overall mean looking times. Here, we predicted a binary outcome (whether an infant terminates attention) at each individual auditory event in a sequence. This is a more precise prediction based on probabilities computed online.

Method

Participants

Thirty-four infants (M = 7.7 months, range = 7.1–8.9) were tested and all were included in the analysis. All infants were born full-term and had no known health conditions, hearing loss, or visual deficits according to parental report.

Stimuli

Each trial featured 1 of 32 sound sequences. Every infant heard each of the 32 sequences exactly once, presented in a random order across infants. The sequences were constructed to vary in their information-theoretic properties (e.g., entropy, surprisal). Thus, some sound sequences contained many highly predictable events (e.g., *AAAAAAAA*...) and others contained many less predictable ones (e.g., *BBACAACAB*...). (See the Appendix for details on auditory sequences.)

Each of the sound sequences presented up to three nonsocial sounds (e.g., door closing, flute note, train whistle). These sounds were selected randomly for each infant and each sequence within a trial, with no sound reuse within the same infant. Thus, each infant heard up to 96 sounds across all 32 trials. (Infants

could have heard fewer than 3 sounds within a trial, for example, if they terminated the sequence before each of the 3 possible sounds had occurred.) The sounds were chosen to be both reasonably familiar, but also maximally memorable and distinct from one another. Each sound sequence was presented while infants viewed a unique scene on each of the 32 trials, generated by a Matlab script. Each scene consisted of a single, colorful, uniquely patterned box concealing a single, unique toy at the center of the screen (see Figure 2 below and Video S1 in the online Supporting Information). The box was animated to open (1 s), thus revealing its contents, then immediately close (1 s), so that each reveal lasted 2 s. Each reveal was accompanied by one sound from the sound sequence. The box continued to open and close continuously, revealing the same toy on that particular trial and each time accompanied by the next sound in the sound sequence—until the infant looked away continuously for 1 s, or until the sequence timed out at 60 s (see Video S2). The toy was present to maintain infants' visual fixation. The toy did not change within a sequence, but was randomized across trials and infants. Thus, there were no differences in the visual displays across sounds in a sequence, and look-aways could only be attributed to the auditory portion of the stimulus presentation.

Neither the boxes nor the objects were repeated across the 32 trials, rendering each object–box pair independent and unique. Thus, there were 32 visual



Figure 2. Example of display used in the experiment. A novel toy object (e.g., a little teardrop-shaped figure) in the box was revealed by up-down animation of an occluder (e.g., a yellow-striped box; color online). Each reveal was accompanied by the next sound in the sequence associated with the trial. The animation and sound sequence continued until the infant looked away continuously for 1 s. Also, in the online Supporting Information see Video S1 for examples of animated displays and Video S2 for an example of an infant watching and terminating a trial.

stimuli, 1 for each sound sequence, and each sound sequence was associated with a different, randomized box-object pairing across infants. This design ensured that differences in attentional termination across sound sequences were not driven by differences in visual materials or particular sounds.

Procedure

Each infant was seated on his or her parent's lap in front of a table-mounted Tobii 1750 eye-tracker. The infant was positioned such that his or her eyes were approximately 23 in. from the monitor, the recommended distance for accurate eye-tracking. At this viewing distance, the 17-in. LCD screen subtended 24 × 32 degrees of visual angle. The box at the center of the screen was 3×3 in. To prevent parental influence on the infants' behavior, parents wore a visor and headphones playing music throughout the experiment. Parents were also asked to lower their eyes and abstain from interacting with their infants during testing.

Each of the 32 trials was preceded by an animation designed to attract the infant's attention to the center of the screen—a laughing and cooing baby. Once the infant looked at the attention-getter, an experimenter who was observing remotely via a wide-angle video camera pushed a button to start the trial. Every infant heard all 32 sound-sequence trials.

For each trial, an animated scene (box opening and closing) for that sound sequence was played. The animated sequence of events—single instances of one of three sounds accompanied by a box opening and closing—continued until the infant looked away continuously for 1 s, or until the sequence timed out at 60 s. A Matlab script using real-time gaze data from the Tobii eye-tracker automatically determined the 1-s look-away criterion for trial termination. If the trial was terminated before the infant actually looked away, as determined after trial termination by the experimenter monitoring the wide-angle video-recording of the infant's face, the trial was labeled as a "false stop" and discarded before the analysis. False stops occurred as a result of the Tobii software being unable to detect the child's eyes continuously for 1 s, usually due to infants inadvertently moving out of range or inadvertently blocking their own eyes from detection (14.7% of trials). If the infant looked continuously for the entire 60-s sequence, the trial was automatically labeled as a "time-out" and also discarded (4.4% of trials). Finally, trials in which the infant looked for fewer than four events were also discarded, since we judged such limited observations

are likely insufficient for establishing expectations about the distribution of events (40.9% of trials). These stringent inclusion criteria imply that infants terminated many trials before they could compute a reliable estimate of information complexity, suggesting that infants have a strong bias to seek other (offscreen) sources of information. We note that changing the minimum-attention criterion to include more data (e.g., discarding only trials in which the infant looked for fewer than three events instead of four) does not affect the general qualitative or quantitative pattern of results. We report data here based on the less-than-four minimum-attention criterion to more closely match the analyses used in the Kidd et al. (2012) and Piantadosi et al. (2014) studies of infant visual attention. This resulted in the final analysis including a mean of 11.5 ± 5.5 sequences from each infant.

The dependent measure for the subsequent computational modeling was the sound at which the infant looked away in each trial (e.g., the specific point in each sequence at which the infant looked away from the display for more than 1 consecutive second).

Analysis

Analysis of the behavioral data followed the approach used in Kidd et al. (2012) and Piantadosi et al. (2014). A Markov Dirichlet-multinomial (MDM) model first quantified an idealized learner's expectations that each of the three sounds would occur next, at each point in the sequence. This rational model essentially combines a "smoothing" term—or prior expectation of sound likelihood with counts of how often each sound has been heard previously in the sequence in order to predict each sound's probability of occurring next. The model's estimated negative log probability for each sound quantifies the sound's complexity on a scale corresponding to how many bits of information an idealized learner would require to remember or process each sound (Shannon, 1948). We also applied the MDM model to the data under an assumption of event-order dependence. That is, instead of treating every sound as independent, we examined whether look-aways were predicted by the immediately preceding sound (i.e., a transitional model).

We note that the models imperfectly assume that infants know how many sounds are possible on each trial. This simplification keeps the analysis in line with Kidd et al. (2012) and Piantadosi et al. (2014); furthermore, and more importantly, it is the most reasonable of several possible imperfect analysis options. It is likely that infants would learn that only three sounds occur per sequence within the first few trials. Other analyses that model uncertainty in the number of sounds per trial (e.g., a Chinese restaurant process) lead to implausible assumptions, such as that the first sound always has probability of 1 (meaning no other sound was possible).

In the analysis that relates model-measured complexity to behavior, standard linear or logistic regressions are inappropriate because infants cannot provide additional data on a trial once they have terminated their attention, thus violating the independence assumption required for these analyses. Thus, the obtained complexity measure was then entered as a quadratic term in a stepwise Cox regression of the behavioral data, as employed in Kidd et al. (2012). The Cox regression is a type of survival analysis that measures the log linear influence of predictors on infants' probability of terminating attention, but respects the fact that infants cannot provide additional trial data once they terminate attention (Hosmer, Lemeshow, & May, 2008; Klein & Moeschberger, 2003). Importantly, the Cox regression allows the significance of a quadratic complexity term (an underlying U-shape) to be tested while controlling for a baseline distribution of look-aways and other factors known to influence infant attention, including generalized boredom, trial number, sequence position, whether the current sound was its first occurrence, the number of unheard sounds, and whether the sound was an immediate sequential repeat.

Results

Figure 3 shows infants' probability of terminating attention, as a function of the negative log probability of a sound according to the nontransitional model. The plot collapses across infants, sequences, and sequence positions. The diamonds represent the raw probability of terminating attention with complexity divided into three discrete bins. The smooth curve represents the fit of a generalized additive model (Hastie & Tibshirani, 1990) with logistic linking function, which fits a continuous relation between complexity and probability of terminating attention. The figure shows a U-shaped relation between infants' probability of attentional termination and the model-based estimate of sound-event complexity. This indicates that infants were more likely to terminate attention at sounds in the sequences with either very low or very high complexity (i.e., sounds that are very predictable or very surprising, according to the model). There is a Goldilocks value of complexity around 2 bits, corresponding to infants' preferred rate of information in this task. However, the Cox regression analysis revealed that this U-shaped trend was not significant controlling for the baseline look-away distribution ($\beta = 0.008$, z = 0.325, p > .7), suggesting that other factors contributed to the U-shape.

Figure 4 shows the outcome of the same analysis, but now applied to successive pairs of events. This transitional model also yields a U-shaped function. The complexity measure—along with a number of control covariates that could plausibly influence infant attentional termination—was entered into the Cox regression using a stepwise procedure that only added variables that improved model fit. The control variables included trial number, whether or not the sound had occurred before in the sequence, and whether or not the sound was the same as the last one that had played in the sequence (Table 1). This stepwise procedure revealed a highly significant effect for squared complexity ($\beta = 0.136$, z = 2.91, p < .01). This indicates that the U-shape observed in Figure 4 is statistically significant, even after controlling for an overall baseline look-away distribution and the other potentially confounding variables.

The magnitude of this effect can be understood by exponentiating the coefficient for squared complexity ($e^{0.136} = 1.15$). This number quantifies how much more likely infants are to terminate attention at events that are 1 SD from the experiment's over-

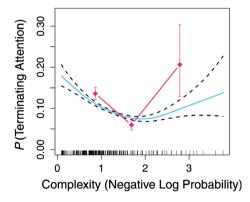


Figure 3. U-shaped curve for the nontransitional model. The blue solid curve represents the fit of a generalized additive model (GAM; Hastie & Tibshirani, 1990) with binomial link function, relating complexity according to the Markov Dirichlet-multinomial model (x-axis) to infants' probability of terminating attention (y-axis). The dashed curves show standard errors according to the GAM. The GAM fits include the effect of complexity (negative log probability) and the effect of position in the sequence. Note, the error bars and GAM errors do not take into account subject effects. Vertical spikes along the x-axis represent data points collected at each complexity value. The fuchsia diamonds represent the raw probabilities of terminating attention binned along the x-axis.

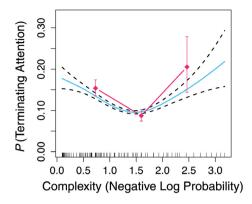


Figure 4. U-shaped curve for the transitional model. The blue solid curve represents the fit of a generalized additive model (GAM), relating complexity as measured by the transitional Markov Dirichlet-multinomial (x-axis) to probability of terminating attention (y-axis). Dashed curves show GAM standard errors. The GAM fits include the effect of complexity (negative log probability) and the effect of position in the sequence. Note, the error bars and GAM errors do not take into account subject effects. Vertical spikes along the x-axis represent data points collected at each complexity value. The fuchsia diamonds represent the raw probabilities of terminating attention binned along the x-axis.

all mean complexity. In this case, infants are 1.15 times more likely to terminate attention at such high- or low-complexity sounds. This effect is relatively small, although statistically reliable. This analysis also revealed an effect of trial number ($\beta = 0.031, z = 5.76, p < .001$) and first occurrence of a sound ($\beta = 0.523, z = 2.23, p < .05$), suggesting an overall tendency to look away at earlier sounds during later trials and on sounds that are occurring for the first time in the sequence.

Discussion

Our results from the transitional MDM model suggest that infants seek to maintain intermediate rates of complexity when allocating their auditory attention to sequential sounds. This is consistent with

the hypothesis that infants employ an implicit strategy of attentional allocation in the auditory modality that is very similar to attention in the visual modality. As hypothesized in Kidd et al. (2012), the existence of this effect for auditory stimuli indicates that the Goldilocks effect may be a general way for children to handle James's "blooming, buzzing confusion" by providing a rational mechanism to direct attention to the most important aspects of the world. Of course, future work will be required to understand the intricacies of this attentional strategy—in particular, how it interacts with social factors (e.g., pedagogy and reward) and with overall stimulus familiarity (e.g., mom's face or a favorite toy). Together with our earlier work on infant visual attention, which also used "arbitrary" stimuli rather than highly familiar or positive-valence stimuli, the results demonstrate that predictability plays an important role in influencing infant attention—but it is by no means the only relevant factor. In typical lookingtime paradigms, it is the overall duration of looking, prior to meeting a criterion for a look-away, that serves as the dependent measure of attention. In contrast, our paradigm used briefly presented sequential stimuli because it afforded us a quantitative metric of information complexity. It remains to be seen whether attention to briefly presented stimuli or static images (e.g., a scene) can be captured by a similar model. Finally, in real-world learning situations, multiple complex factors must compete to influence learners' attention. Examining the complexities of these dynamics and understanding how they interact with the effects reported here will be a major topic of future work.

Interestingly, the results from the nontransitional model for auditory stimuli were not significant—in contrast to the robust results of the nontransitional model reported for *visual stimuli* in Kidd et al. (2012). Dissimilarly, the *transitional model* for auditory stimuli showed robust evidence of the U-shaped function, even after controlling for a

Table 1
Cox Regression Coefficients (Transitional Model)

Covariate	Coefficient	exp (coefficient)	Standard error	Z statistic	p value
Squared complexity Trial number First occurrence	0.136	1.15	0.047	2.91	.004**
	0.031	1.03	0.005	5.76	8.61e-09***
	0.523	1.69	0.235	2.23	.026*

Note. All transitional-model variables added by the stepwise procedure, which only added variables that improved model fit according to the Akaike information criterion (Akaike, 1974). These results reveal significant quadratic effects of complexity. Both the *complexity* and *squared complexity* variables were shifted and scaled to have a mean of 0 and standard deviation of 1 before they were entered into the regression.

^{*} $p \le .05$. ** $p \le .01$. *** $p \le .001$.

number of other factors, including a baseline lookaway distribution. This notable difference across models could indicate that effects of nontransitional learning are weak for auditory stimuli. In other words, attention to auditory stimuli could rely more heavily on temporal order information than does attention to visual stimuli. If so, this would have interesting implications for potential crossmodality differences in infants' attentional systems and learning. For example, although children certainly show sensitivity to frequency differences for auditory stimuli, this apparent sensitivity could arise as the result of learning about transitional statistics (e.g., children's learning about the transitional probabilities between words could yield apparent phrase-frequency sensitivity as in Bannard & Matthews, 2008). It could be that the transient nature of auditory stimuli leads attention to be directed more to successive differences rather than to raw frequencies of occurrence, something that may be less relevant in the visual modality. Alternatively, tracking of the transitional probabilities of auditory stimuli may either be easier or more crucial for developing useful expectations about the auditory world. This is arguably true in language learning, where the meanings of words are composed not of single events, but rather sequences of sounds, and the meanings of utterances tend to be composed not of single words, but of sequences of words. If this were the case, it could be relevant to determine whether humans are innately biased to process auditory stimuli in this way, or whether this attentional pattern might develop over time as infants begin to acquire language. It may also be the case that the nontransitional model regression was insignificant because the effects of nontransitional complexity were too highly correlated with the baseline look-away distribution or one of the other control factors. In this case, we might not have had enough power to find an effect of nontransitional complexity while controlling for the baseline distribution.

Our results provide quantitative evidence that infants possess an attentional selection mechanism that operates over the predictability of the stimulus. However, understanding the precise nature of the mechanism will require further work. Previous theories hypothesized that infants would exhibit a U-shaped pattern of preference over stimulus complexity because of an experience-dependent selection mechanism that allocates attention with respect to encoding or learning efficiency. However, it is equally possible that our pattern of results could fall out of a far more automatic, low-level selection mechanism designed to filter out noise inherent in the human perceptual system. In other words, infants' behavior may instead result from an attentional mechanism designed to select the most informative, trustworthy observations—and discard those that are uninformative (overly predictable) or unreliable (so surprising that they are implausible). In-progress and planned work will test these two competing theories by longitudinally examining patterns of selection within individuals, in other species, and across different timescales.

Conclusions

We hypothesized that infants' probability of terminating their attention to sequential auditory stimuli would be greatest on sounds whose complexity (negative log probability) was either very low or very high, according to an idealized learning model. We found evidence that this was true for the transitional version of the model, but the trend in the nontransitional version was not significant after controlling for other factors. This may indicate that transitional statistics are more readily tracked by infants in the auditory modality. In general, our results are further evidence of a principle of infant attention with broad applicability: Infants implicitly seek to maintain intermediate rates of information absorption and avoid wasting cognitive resources on overly simple or overly complex events—in both visual and auditory modalities.

References

Akaike, H. (1974). A new look at the statistical model identification. IEEE Transactions on Automatic Control, 19, 716–723. doi:10.1109/TAC.1974.1100705

Aslin, R. N., & Newport, E. L. (2012). Statistical learning: From acquiring specific items to forming general rules. Current Directions in Psychological Science, 21, 170–176. doi:10.1177/0963721412436806

Bannard, C., & Matthews, D. E. (2008). Stored word sequences in language learning: The effect of familiarity on children's repetition of four-word combinations. Psychological Science, 19, 241-248. doi:10.1111/j.1467-9280. 2008.02075.x

Cohen, M. A., Horowitz, T. S., & Wolfe, J. M. (2009). Auditory recognition memory is inferior to visual recognition memory. Proceedings of the National Academy of Sciences of the United States of America, 106, 6008-6010. doi:10.1073/pnas.0811884106

Conway, C. M., & Christiansen, M. H. (2009). Seeing and hearing in space and time: Effects of modality and presentation rate on implicit statistical learning. European Journal of Cognitive Psychology, 21, 561–580. doi:10.1080/ 09541440802097951

- DeCasper, A. J., & Fifer, W. P. (1980). Of human bonding: Newborns prefer their mothers' voices. *Science*, 208, 1174–1176. doi:10.1126/science.7375928
- Friedlander, B. Z. (1970). Receptive language development in infancy: Issues and problems. *Merrill-Palmer Quarterly of Behavior and Development*, 16, 7–51.
- Gerken, L., Balcomb, F. K., & Minton, J. L. (2011). Infants avoid "labouring in vain" by attending more to learnable than unlearnable linguistic patterns. *Developmental Science*, 14, 972–979. doi:10.1111/j.1467-7687.2011. 01046.x
- Hastie, T., & Tibshirani, R. (1990). *Generalized additive models*. Boca Raton, FL: Chapman and Hall/CRC.
- Horowitz, A. B. (1972). Habituation and memory: Infant cardiac responses to familiar and unfamiliar stimuli. *Child Development*, 43, 45–53. doi:10.2307/1127870
- Hosmer, D. W., Lemeshow, S., & May, S. (2008). *Applied survival analysis: Regression modeling of time-to-event data* (2nd ed.). Hoboken, NJ: Wiley.
- Jeffrey, W. E., & Cohen, L. B. (1971). Habituation in the human infant. In H. Reese (Ed.), Advances in child development and behavior (Vol. 6, pp. 63–97). New York: Academic Press.
- Kidd, C., Piantadosi, S.T., & Aslin, R.N. (2010). The Goldilocks Effect: Infants' preference for visual stimuli that are neither too predictable nor too surprising. In S. Ohlsson & R. Catrambone (Eds.), Proceedings of the 32nd Annual Conference of the Cognitive Science Society (pp. 2476–2481). Austin, TX: Cognitive Science Society Portland, Oregon.
- Kidd, C., Piantadosi, S. P., & Aslin, R. N. (2012). The goldilocks effect: Human infants allocate attention to visual sequences that are neither too simple nor too complex. *PLoS ONE*, 7, e36399. doi:10.1371/journal. pone.0036399
- Kinney, D. K., & Kagan, J. (1976). Infant attention to auditory discrepancy. Child Development, 47, 155–164. doi:10.2307/1128294

- Klein, J., & Moeschberger, M. (2003). *Survival analysis: Techniques for censored and truncated data* (2nd ed.). New York, NY: Springer-Verlag.
- Kuhl, P. K. (2004). Early language acquisition: Cracking the speech code. *Nature Reviews Neuroscience*, *5*, 831–843. doi:10.1038/nrn1533
- Melson, W. H., & McCall, R. B. (1970). Attentional responses of five-month girls to discrepant auditory stimuli. *Child Development*, 41, 1159–1171. doi:10.2307/1127343
- Piantadosi, S. T., Kidd, C., & Aslin, R. N. (2014). Rich analysis and rational models: Inferring individual behavior from infant looking data. *Developmental Science*, 17, 321–327. doi:10.1111/desc.12083
- Ross-Sheehy, S., Oakes, L. M., & Luck, S. J. (2003). The development of visual short-term memory capacity in infants. *Child Development*, 74, 1807–1822. doi:10.1046/j. 1467-8624.2003.00639.x
- Saffran, J. R., Aslin, R. N., & Newport, E. L. (1996). Statistical learning by 8-month-old infants. *Science*, 274, 1926–1928. doi:10.1126/science.274.5294.1926
- Shannon, C. E. (1948). A mathematical theory of communication. *Bell Systems Technical Journal*, 27, 379–423. doi:10.1002/j.1538-7305.1948.tb00917.x
- Sokolov, E. N. (1969). *Mekhanizmy pamyat*. Moskva, Russia: Isdatelstvo Moskovskogo Universiteta.
- Spence, M. J. (1996). Young infants' auditory memory: Evidence for changes in preference as a function of delay. *Developmental Psychobiology*, 29, 685–695. doi:10.1002/(SICI)1098-2302(199612)29:8<685::AID-DEV4>3.0.CO:2-P
- Werner, L. A. (2002). Infant auditory capabilities. *Current Opinion in Otolaryngology and Head and Neck Surgery*, 10, 398–402. doi:10.1097/01.MOO.0000029110.92768.44
- Zelazo, P. R., & Komer, M. J. (1971). Infant smiling to nonsocial stimuli and the recognition hypothesis. *Child Development*, 42, 1327–1339. doi:10.2307/1127902

Appendix: Auditory Sequences

Sequences were randomized across infants, and each sequence continued until the infant looked away continuously for 1 s or until the sequence timed out (at 60 s).

			Sequence Position																												
	,	1	2	3	4	5	6	7	8	9	10	11	12	13	14	15	16	17	18	19	20	21	22	23	24	25	26	27	28	29	30
	~	В	A	В	B	В	A	C	C	C	A	C	A	A	B	B	A	A	A	В	C	B	B	A	В	A	A	A	C	B	В
	7	C	C	C	C	A	C	C	A	C	C	C	B	C	C	C	A	A	A	C	C	A	C	A	B	A	A	A	B	B	B
	က	A	A	A	A	A	A	A	C	C	C	B	B	A	B	C	C	C	B	B	A	B	B	C	A	A	B	C	A	A	B
	4	C	В	A	B	B	A	B	A	A	C	В	B	A	A	B	В	B	A	A	A	B	A	A	A	B	В	A	B	В	B
	5	C	A	C	C	C	C	C	C	C	B	B	C	A	C	C	B	B	B	A	C	B	C	A	C	C	A	B	C	B	C
	ဖ	A	A	A	A	A	A	A	A	B	B	B	A	B	C	C	A	B	B	A	B	C	B	C	C	B	B	A	C	C	A
	7	В	A	A	B	A	A	C	C	A	B	A	A	B	В	A	В	B	B	B	B	B	A	A	B	B	В	В	B	В	A
	ω	A	A	A	A	A	C	A	A	B	C	C	A	A	A	C	A	A	A	B	C	B	A	C	C	B	В	C	B	В	B
	6	A	C	A	A	C	A	C	B	A	C	C	A	B	A	A	A	A	A	C	C	B	A	A	A	A	A	В	A	A	B
	9	В	A	A	C	B	C	C	B	A	C	В	C	C	A	A	A	A	C	A	C	A	A	C	C	C	A	C	C	A	C
	Ξ	A	A	C	B	A	B	B	C	C	B	A	A	B	В	A	В	A	A	C	B	A	A	A	B	B	A	В	A	В	A
	7	A	В	A	B	C	A	B	B	C	A	В	A	B	C	B	В	B	B	B	A	A	C	C	C	B	C	C	A	C	B
	13	C	C	В	C	A	B	B	A	A	B	C	C	C	C	B	A	A	B	C	C	C	B	A	A	A	В	A	B	A	B
_	4	C	B	B	C	C	B	B	B	C	C	B	C	C	B	B	C	C	B	C	B	B	B	C	B	C	C	A	A	A	C
Sequence ID	5	В	C	A	B	A	A	B	A	A	B	B	A	C	B	B	A	B	A	B	A	B	C	B	A	A	C	A	A	C	C
nenc	9	В	В	В	B	B	A	B	B	A	B	A	A	B	A	A	A	A	B	C	B	B	B	B	C	C	C	A	C	C	A
) jedi	17	A	В	C	A	B	C	C	A	B	C	В	C	A	В	B	В	C	A	C	C	A	B	B	C	A	C	A	A	C	B
"	8	В	A	B	A	A	B	A	A	A	A	C	B	B	B	B	B	C	B	A	B	B	B	C	B	C	A	B	C	C	В
	9	В	C	C	A	B	B	B	B	C	C	B	C	C	C	B	B	B	B	B	B	B	B	C	B	C	C	B	B	B	C
	8	A	C	C	A	C	C	B	B	A	B	B	C	B	B	C	A	A	B	B	C	A	A	B	B	C	B	A	B	B	В
	21	C	A	A	A	A	C	A	C	C	C	A	C	C	A	C	C	A	C	A	A	C	A	B	B	C	B	A	A	B	C
	Ø	В	A	B	B	A	C	A	B	B	B	B	A	C	B	B	B	B	B	A	C	B	B	B	A	C	B	A	B	A	C
	ន	C	В	A	C	B	A	A	C	A	B	C	B	A	A	B	A	B	A	A	A	A	B	A	A	A	В	A	A	В	B
	24	В	A	A	A	C	C	A	C	A	A	C	C	C	A	C	C	A	C	B	A	A	B	B	C	A	B	A	A	B	В
	32	C	В	A	C	A	C	B	B	A	C	A	C	A	В	C	A	A	C	C	В	C	B	A	C	C	C	C	B	A	B
	92	C	C	C	C	C	C	C	B	В	A	В	A	В	A	A	A	В	C	A	A	C	A	C	A	B	A	C	C	В	В
	27	В	B	A	B	C	A	A	C	B	B	C	C	B	B	C	A	A	C	A	C	A	A	C	A	A	A	A	A	C	B
	28	В	C	A	C	C	A	A	A	В	В	C	C	A	C	C	A	В	В	C	В	В	C	C	В	A	В	A	C	C	В
	8	A	A	A	A	A	A	A	A	A	A	A	A	A	A	A	A	A	A	A	A	A	A	A	A	A	A	A	A	A	A
	8	A	В	A	В	A	В	A	В	A	В	A	В	A	В	A	В	A	В	A	В	A	В	A	В	A	В	A	В	A	В
	31	A	В	C	A	В	C	A	В	C	A	В	C	A	В	C	A	В	C	A	В	C	A	В	C	A	В	C	A	В	C
	32	A	В	A	В	A	В	A	В	A	В	A	В	C	A	В	A	В	C	C	C	C	C	C	C	C	C	C	C	C	C

Supporting Information

Additional supporting information may be found in the online version of this article at the publisher's website:

Video S1. Three Example Trials, Each Featuring 1 of the 32 Auditory Sequences (Selected at Ran-

do-

m) and 3 of the 96 Possible Sounds (Also Selected at Random)

Video S2. An Example of a 7-Month-Old Infant Subject During the Behavioral Experiment